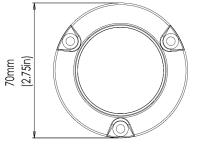


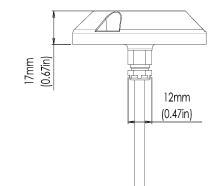


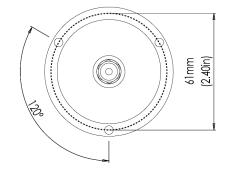
# White SINX24 SURFACE MOUNT UNDERWATER LED LIGHT

## eclipse compatible

PART DESCRIPTION	SMX24 WHITE SURFACE MOUNT UNDERWATER LED LIGHT
Part Number	60-0532 - SMX24 - White
Available Colors	White
Lumens	6,975
Fixture Lumens (White)	3,100
Number & Type Of LED	White-9×5W
LED Power - HICOB Array	Yes
Typical LED Life	50,000+ Hours
Warranty	3 Years
User Control Options	On/Off Switch (Third party supplied) ECLIPSE Command Center
Electrical Installation	Simple 2 Wire Connection ECLIPSE Command Center
Compact Size	Diameter: 70mm (2.75") Height: 17mm (0.67")







EMEAA: Info@Lumishore.com | USA: Sales@LumishoreUSA.com

Units 11 & 12, Ashmount Business Park, Upper Fforest Way, Swansea, SA6 8QR | 7137 24th Court East, Sarasota, FL 34243, USA

# DATA SHEET | 2024

### White

SMX24

SURFACE MOUNT UNDERWATER LED LIGHT

TECHNICAL		
Driver	Multi-Channel Internal Driver	
Supply Voltage Range (12V ONLY)	10.5–15 V DC	
Max Current Draw 12V	2.5 A	
Surge Protection	Yes (3,000V)	
ATRB (Automatic Thermal Roll- Back)	Yes	
Low Voltage Protection	Automatic Voltage Roll-Back Control And Low Voltage Cut Out	
Auto Power Control	Yes – Intelligent Multi-Channel Power Management	
"Soft Start" Electronics Protec- tion	Yes	
<b>Reverse Polarity Protection</b>	Yes	
In Rush Current Protection	Yes	
Power Line Noise Suppression	Yes	
Bonding	Not Required	
Electrical Installation	Simple 2 Wire Connection or ECLIPSE Command Center	
Max Vessel Length	7.5m (25')	
Hull Material Type	All (Isolation Kit Must Be Used On Con- ductive Hull Materials)	
PHYSICAL		

Beam Angle	90°		
Water Ingress Protection Rating	IP68		
Light Face Diameter	70mm (2.75")		
Profile (Height) Of Housing	17mm (0.67")		
Housing Type	Marine Bronze Body with Borosilicate Glass Lens		
Light Cable Length	2m (6'6'') Standard (Can be extended *)		
Hole Cut-Out for Cable (Drill bit size)	Metric: 13.5mm Imperial: 17/32" (0.5313")		
Weight	410g (0.90 Lbs)		
Mechanical Installation	3 x Marine Bronze Screws (Provided)		
* Extension distance depends on cable type, refer to user manual for further information			



LUMISHORE

ACCESSORIES	PART NUMBER
SMX M Series Hull Isolation Kit	39-0203
ECLIPSE Command Center	60-0495
Expansion Module (Single Zone)	60-0496
Expansion Module (Double Zone)	60-0497

LIGHTING SYSTEM FUNCTIONALITY (ON/OFF SWITCH)		
On/Off Control	Yes	
Dimming Control	No	

#### LIGHTING SYSTEM FUNCTIONALITY (ECLIPSE COMMAND CENTER)

From Smart Device/MFD:			
On/Off Control	Yes		
Dimming Control	Yes		
Zone Control	Yes		
From Momentary Switch (Optional):			
On/Off Control	Yes		
Dimming Control	No		

SMX24-WHITE.12.23

EMEAA: Info@Lumishore.com | USA: Sales@LumishoreUSA.com

Units 11 & 12, Ashmount Business Park, Upper Fforest Way, Swansea, SA6 8QR | 7137 24th Court East, Sarasota, FL 34243, USA