






Full Spectrum RGBW Color Select

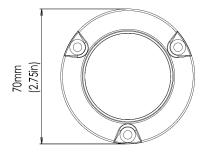
SMX94

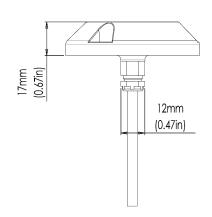
SURFACE MOUNT UNDERWATER LED LIGHT

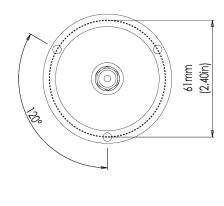
eclipse COMPATIBLE



PART DESCRIPTION	FULL SPECTRUM RGBW SMX94 SURFACE MOUNT UNDERWATER LED LIGHT			
Part Number	60-0535 - SMX94 - Color Select			
Available Colors	Full Spectrum RGBW Color Change			
Lumens	13,500			
Fixture Lumens (White)	6,000			
Number & Type Of LED	White-12×5W / Green-12×3W / Blue-12×3W / Red-16×3W			
LED Power - HICOB Array	Yes			
Typical LED Life	50,000+ Hours			
Warranty	3 Years			
User Control Options	On/Off Switch (Third party supplied) ECLIPSE Command Center			
Electrical Installation	Simple 2 Wire Connection ECLIPSE Command Center			
Housing Type	Marine Bronze Body with Borosilicate Glass Lens			
Compact Size	Diameter: 70mm (2.75") Height: 17mm (0.67")			







EMEAA: Info@Lumishore.com | USA: Sales@LumishoreUSA.com

Units 11 & 12, Ashmount Business Park, Upper Fforest Way, Swansea, SA6 8QR | 7137 24th Court East, Sarasota, FL 34243, USA

DATA SHEET | 2024



Full Spectrum RGBW Color Change

SMX94

Hull Material Type

SURFACE MOUNT UNDERWATER LED LIGHT

TECHNICAL	
Driver	Multi-Channel Internal Driver
Supply Voltage Range	10.5-31 V DC
Max Current Draw 12/24V	3.5 A/1.5 A
Surge Protection	Yes (3,000V)
ATRB (Automatic Thermal Roll-Back)	Yes
Low Voltage Protection	Automatic Voltage Roll-Back Control And Low Voltage Cut Out
Auto Power Control	Yes – Intelligent Multi-Channel Power Management
"Soft Start" Electronics Protection	Yes
Reverse Polarity Protection	Yes
In Rush Current Protection	Yes
Power Line Noise Suppression	Yes
Bonding	Not Required
Electrical Installation	Simple 2 Wire Connection or ECLIPSE Command Center
Max Vessel Length	7.5m(25')
Hull Material Tyne	All (Isolation Kit Must Be Used On Con-

PHYSICAL			
Beam Angle	90°		
Water Ingress Protection Rating	IP68		
Light Face Diameter	70mm (2.75")		
Profile (Height) Of Housing	17mm (0.67")		
Housing Type	Marine Bronze Body with Borosilicate Glass Lens		
Light Cable Length	2m (6'6") Standard (Can be extended *)		
Hole Cut-Out for Cable (Drill bit size)	Metric: 13.5mm Imperial: 17/32" (0.5313")		
Weight	435g (0.95 Lbs)		
Mechanical Installation	3 x Marine Bronze Screws (Provided)		

ductive Hull Materials)





ACCESSORIES	PART NUMBER	
SMX M Series Hull Isolation Kit	39-0203	
ECLIPSE Command Center	60-0495	
Expansion Module (Single Zone)	60-0496	
Expansion Module (Double Zone)	60-0497	

LIGHTING SYSTEM FUNCTIONALITY (ON/OFF SWITCH)		
On/Off Control	Yes	
Color Cycle Selection	Yes	
Dimming Control	No	

LIGHTING SYSTEM FUNCTIONALITY (ECLIPSE COMMAND CENTER)

From Smart Device/MFD:

Dimming Control

On/Off Control	Yes			
Dimming Control	Yes			
Zone Control	Yes			
Select Color Gradient on Wheel	Yes			
Sound to Light	Yes			
From Momentary Switch (Optional):				

Yes

On/Off Control		Yes

ECLIPSE-SMX94-RGBW.12.23

^{*} Extension distance depends on cable type, refer to user manual for further information